# REPORT ON

No.

## PHARMA INDUSTRY



2021-2022

A The Digital Fellow Initiative

## FOREWORD

This report is absolutely free for you to access. There are no strings attached. It hasn't been commissioned by anyone, so it isn't biased towards any brand.

Dive into the report and get an idea about what the big and small brands everywhere are up to. It will help you understand:

- 01 What are the best practices to follow for establishing your digital presence?
- 02 What can you learn about your own digital presence on the basis of these best practices?
- What questions should you ask your digital marketing team regarding your months' and years' long investment into your website, social media accounts ?

As a brand custodian, you want to do your best to protect your brand's identity and your organization's chances of survival and growth.

But there is a lot unoptimized on various fronts: finances, operations, supply chain, human resources, customer service and so on.

And you don't know where to start. **Begin with Digital.** That's where everything converges. But how do you know if you're doing the right thing or taking the right decisions?

The Digital Fellow brings to you a report on basic digital health of various industries. Whether you are from this industry or not, it'll help you understand the eco system and provide you a checklist of items you can use to do a self-diagnosis.

## CONTENTS

- 05 Overall Audit Report
- **07** Touchpoints Considered
- 08 Blogs Audit Report
  - 10 Content Creation Strategy
  - 15 Content Distribution Strategy

### **17** Digital Assets Audit 17 Website Audit (Home Page)

20 Social Media Audit

### 22 SEO Audit Report

## OVERALL AUDIT REPORT



Industry Score: 26%

Benchmark: 80%

Copyright © 2022 the digital fellow. All rights reserved

**Overall Audit Report** 

### The value is based on the following Audits:

### **01** Content Audit

- A. Blogs
- **B.** Content Creation Strategy
- **C.** Content Distribution Strategy

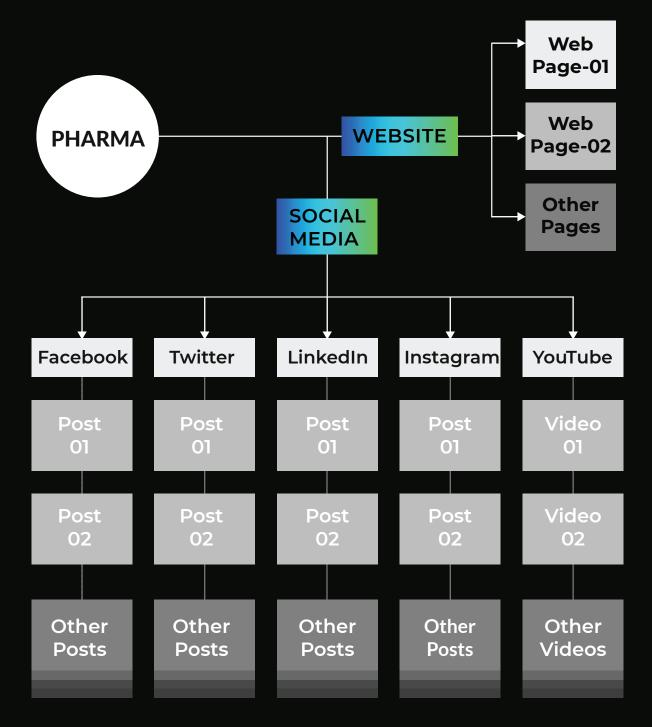
### **02** Digital Assets Audit

- A- Website Audit (Home Page)
- **B-** Social Media

### 03 SEO Audit

### The industry benchmark is very low. Few or none of the above parameters are followed.


## **TOUCHPOINTS** CONSIDERED



RANDOM SAMPLING OF 6 MONTHS DATA

## **CONTENT** AUDIT

### A. Blog Audit Report



Industry Score: 09%

Benchmark: 80%

Copyright © 2022 the digital fellow. All rights reserved

### **Parameters Considered**


- Buyers' Journey followed
- Length of Headline
- Best Practices of writing a headline
- Best practices for Introduction
- Sub-headings
- Visual Elements
- Trigger words used (e.g. why, how)

- Keywords Best
   Practices
- Bullet Points
- Highlighted Sections
- Images every 250Words
- Relevant Images
- Keywords in Title
- CTA
- Sharing elements

### The industry benchmark is very low. Few or none of the above parameters are followed.

## **CONTENT** AUDIT

### **B. Content Creation Strategy**



#### Industry Score: 06%

#### Benchmark: 80%

Content covers blogs, videos, podcasts as well as posts made exclusively for the social media. A strategy that does not address the buyers' journey, best blogging practices, or addressing the buyer personas' needs leads to inaccurate content pieces.

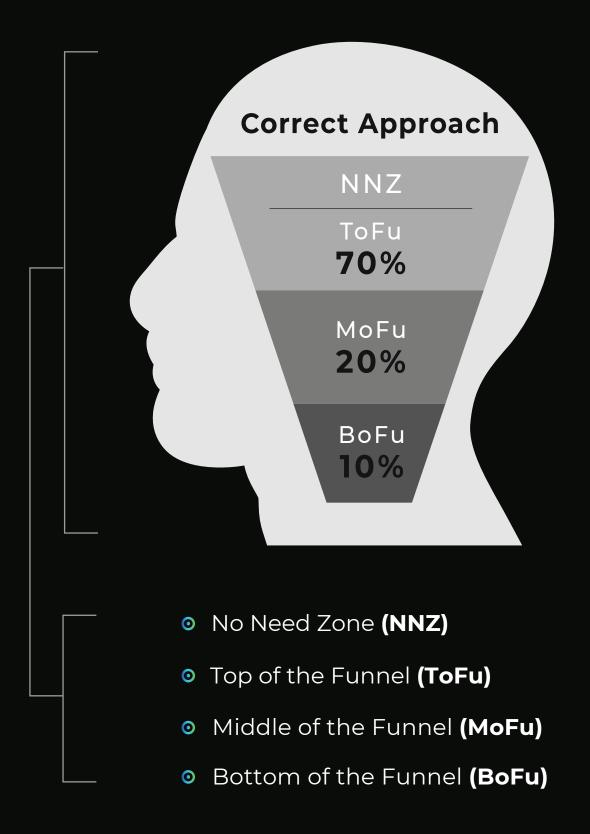
### **Parameters Considered**

- o Buyers' Persona
- Buyers' Journey
- Topic addressing pain area
- SEO Guidelines
- Blog Guideline
- O Content on Product
- Content on Market
- Content on Value Proposition

### The industry benchmark is very low. Few or none of the above parameters are followed.

#### Content Audit: Content Creation Strategy

### Sales & conversion follows a funnel-like shape:



### Each of these stages is marked by a distinct stage in the buying journey:

Top of the Funnel (ToFu) – Awareness Stage

Middle of the Funnel (MoFu) – Consideration Stage

Bottom of the Funnel (BoFu) – Decision Stage

The content that a brand develops must be according to the funnel. In addition to these 3 stages, a brand must also develop content for another stage before **Awareness Stage: The No Need Zone.** 

The funnel principle and metaphor says: the more you help your buyers, the faster you nudge them towards their buying decision.

#### Content Audit: Content Creation Strategy

In short, develop smart content to address buyers' needs.



**Please note:** Though ToFu content is **36%** of the Total, it does not follow the Buyers' Journey (as explained before). Hence, more than 100 blogs are unable to connect with the target audience

Blogs, and content in general, must follow the sales funnel: top of the funnel (ToFu), middle of the funnel (MoFu), and bottom of the funnel (BoFu). When content does not follow the funnel approach, it loses its intentionality & relevance - which is not good from the point of view of content marketing.

## **CONTENT** AUDIT

**C. Content Distribution Audit Report** 



Industry Score: 09%

Benchmark: 80%

Copyright © 2022 the digital fellow. All rights reserved

### **Content Audit:** Content Distribution Audit Report

The parameters involved in content distribution determine the success of content strategy. If the content is not distributed as per the users' needs and not made available where the users are, it will not come up on the search engines, and it will not be shared by the community either. If you investing in content, you must distribute it wisely too.


### **Parameters Considered**

CONTENT OBJECTIVE	STAGES
• Information	• No Need Stage
● Today's Education	• Awareness Stage
• News	Consideration Stage Decision Stage

### The industry benchmark is very low. Few or none of the above parameters are followed.

## DIGITAL ASSETS AUDIT

A. Website Home Page



Industry Score: 55%

Benchmark: 80%

### Digital Assets Audit: Website Home Page

The home page of a website is responsible for driving traffic to all its pages. From the logo to the footer, everything matters. Users make up their minds about continuing to browse the website within the first 2 seconds of loading! If your home page does not stick to parameters and best practices of content, you will not benefit from having the website at all!

### **Parameters Considered**

<ul> <li>Logo Placement</li> </ul>	O Clientele & Testimonials
<ul> <li>Text in Logo (Readability)</li> </ul>	<ul> <li>Rule of Golden</li> <li>Circle followed</li> </ul>
<ul> <li>Header Video</li> <li>Headline</li> </ul>	<ul> <li>Fat Footer with</li> <li>Site Map</li> </ul>
<ul> <li>Product offering</li> </ul>	
● Brand USP	<ul> <li>Correct Privacy</li> <li>Policy</li> </ul>

### **Parameters Considered (Contd...)**

- Correct Terms of Use
- Social Proof placement
- Proper Colour
   Scheme
- Proper Alignment
- Consistent Font Family

- Optimum Empty
   Space
- Proper placement of Images
- Navigation Menu
- PersonalisedContent

## DIGITAL ASSETS AUDIT

### **B. Social Media Audit Report**



Industry Score: 38%


Benchmark: 80%

20


### Digital Assets Audit: Social Media Audit Report

Social media is your best friend if you know how to build a community and engage with its members. A low score on social media presence is an indication that a brand does not bother with the community at all. Disregarding communities is like disregarding existing and potential customers.

### **Social Media Considered**



## SEO AUDIT REPORT



Industry Score: 45%

Benchmark: 80%

#### SEO Audit Report

Search engines want to help you by letting you help users and buyers. An organized home page and an organized website, with the right blogging practices will increase your chances of appearing in organic search results. Not just that, you would also end up saving a lot of money on search engine ads too! Cooperate with the search engine crawlers if you really want to show up in the millions of questions people search online everyday!

#### **SEO TECHNICAL AUDIT**

- Broken Links absent
- o Schema
- Page Speed
   Optimization
- Desktop Speed

- Mobile Speed
- Mobile Friendly
- Sitemap.XML/ HTML Sitemap

### **SEO SITE AUDIT**

- URL Optimization
- Keyword in URL
- Keyword in Title
- Keyword in Meta Description
- Meta Keyword
- H1 Tag
- Keywords In H1
- H2 Tag
- Keywords in H2
- Alt Text

## So how have you been choosing your digital marketing agency?

The 11 brands considered here fall into the top category. Surely, they had the best of the agencies working for them.

Yet, a basic examination reveals that they have been investing into wrong agencies. We do not know what further problems will open up once we sit with these for a formal brand audit.

### GET IN TOUCH WITH US TODAY:

- If you are a Pharma Industry brand we have examined here and want to know your specific score
- If you are an Pharma Industry brand interested in working with us
- If you are into a different business and want to avoid investing in wrong digital agencies

### DISCLAIMER

### **Copyright Disclaimer:**

Unless otherwise stated, the E-book is our proprietary property and all text, design, infograph, images, and graphics in this E-book (collectively, the "Content") and the trademark, service mark and logo contained therein (the "Marks") are owned or controlled by us or licensed to us, and are protected by Copyright and trademark laws of India. Any unauthorised usage of any content of this E-book shall be liable to legal actions.

### **Confidentiality Disclaimer:**

For the sake of confidentiality and safety of the reputation of the various brands studied during the preparation of this Industry Report, we choose not to disclose the brand names. We shall never publish/share any competitors' or brands' data used for this report. The purpose is to make readers/ brand custodians aware of the best practices that are not being followed by industry leaders in the country. This report does not hold/expect any commercial value.

### To get audit score for your brand Connect with our Experts



– Data Drives Decision —

contact@thedigitalfellow.com

### +91 99676 30329

